







0161 366 0909







# **FEATURES:**

- The look of natural ledgestone with consistent dimensions for fast installation
- 24 unique wall textures
- Four additional 4-sided blocks can be used for corners, top blocks, step returns, and freestanding walls
- Engineerable wall system with capabilities of 5-6 foot gravity walls with optimal site conditions
- 3 Colours available: Charcoal, Sandstone Buff, Light Grey

## **PACKAGING:**



• Walling Blocks:

1.67m2/pallet 1805 ± kg/pallet 4 blocks/pallet 24 unique textures • Coping / Corners Blocks 1.34m2/pallet 1460 ± kg/pallet 4 blocks/pallet 24 unique textures











0161 366 0909

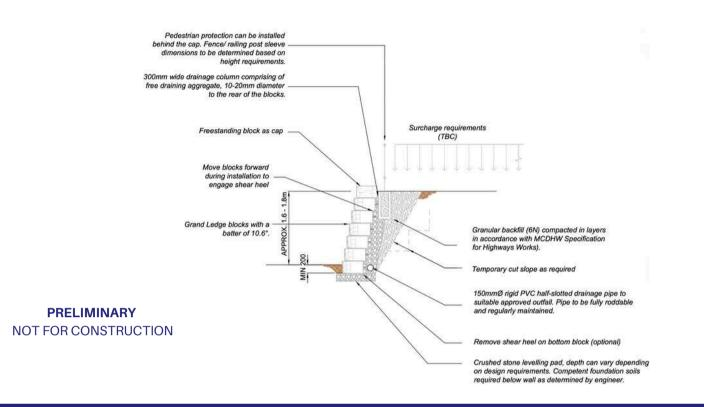


**QUICK INSTALL TIPS** 

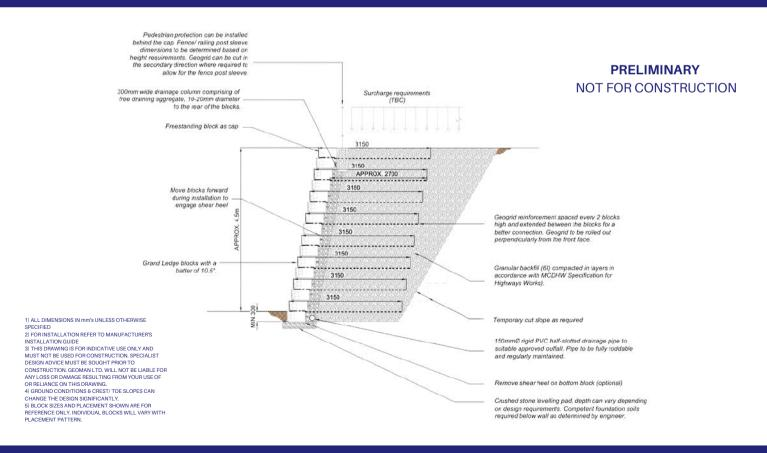


## **TYPICAL GRAVITY WALL SECTION 1:40**

For reference only. Refer to Grand Ledge Installation Manual for detailed instructions. Final designs must be prepared by a professional engineer.



## TYPICAL REINFORCED WALL SECTION (GENERALLY 4 FT. AND TALLER)




#### 0161 366 0909





3





0161 366 0909